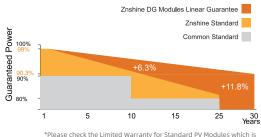


ZXI8-GPLDD132 Series

HJT HALF-CELL Bifacial Double Glass Monocrystalline PV Module





*Please check the Limited Warranty for Standard PV Modules whi officially released by ZNSHINE PV-TECH Co.,Ltd.

KEY FEATURES

LUT	
пјі	

Excellent Cells Efficiency

High power and efficiency, resulting in lower LCOE and BOS costs.



Anti PID

Ensured PID resistance through the quality control of cell manufacturing process and raw materials.



TIER 1

Global, Tier 1 bankable brand, with independently certified advanced automated manufacturing.

Power generation gain

Ultra-high bifacial factor(85±10)%,Bring the highest power generation revenue.



Better Weak Illumination Response

More power output in weak light condition, such as haze, cloudy, and early morning.



Adapt To Harsh Outdoor Environment

Resistant to harsh environments such as salt, ammonia, sand, high temperature and high humidity environment.

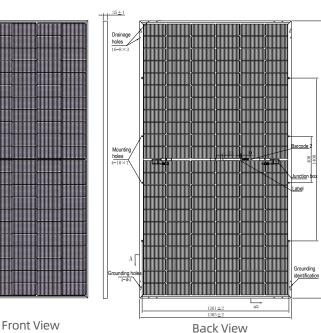


Excellent Quality Managerment System

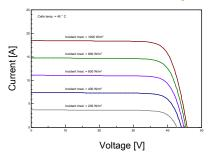
Warranted reliability and stringent quality assurances well beyond certified requirements.



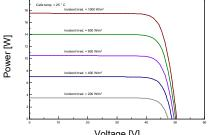
DIMENSIONS OF PV MODULE(mm)



I-V CURVES OF PV MODULE(710W)



P-V CURVES OF PV MODULE(710W)



Voltage [V]

*Remark: customized frame color and cable length available upon request

ELECTRICAL CHARACTERISTICS | STC*

Nominal Power Watt Pmax(W)*	690	695	700	705	710	715
Maximum Power Voltage Vmp(V)	41.40	41.50	41.60	41.70	41.80	41.90
Maximum Power Current Imp(A)	16.67	16.75	16.83	16.91	16.99	17.07
Open Circuit Voltage Voc(V)	49.60	49.70	49.80	49.90	50.00	50.10
Short Circuit Current Isc(A)	17.84	17.91	17.98	18.05	18.12	18.19
Module Efficiency (%)	22.2	22.4	22.5	22.7	22.9	23.0

*The data above is for reference only and the actual data is in accordance with the pratical testing

*STC (Standard Test Condition): Irradiance 1000W/m², Module Temperature 25±2°C, AM 1.5

*Measuring uncertainity: ±3%, all the electrical characteristics such as Power, Im, Vm and FF are within ±3% tolerance.

ELECTRICAL CHARACTERISTICS | NMOT*

Maximum Power Pmax(Wp)	532.60	536.40	539.80	543.50	547.10	550.80
Maximum Power Voltage Vmpp(V)	39.00	39.10	39.20	39.30	39.40	39.50
Maximum Power Current Impp(A)	13.67	13.72	13.78	13.83	13.89	13.94
Open Circuit Voltage Voc(V)	47.40	47.50	47.60	47.70	47.80	47.90
Short Circuit Current Isc(A)	14.39	14.45	14.51	14.56	14.62	14.68
*NMOT:Irradiance 800W/m²,Ambient Temperature 20°C,AM 1.5,Wind Speed 1m/s						

ELECTRICAL CHARACTERISTICS (REAR POWER GAIN)*

50/	Maximum Power:Pmax(W)	725	730	735	740	746	751
5%	Module Efficiency(%)	23.32	23.49	23.66	23.83	24.00	24.17
15%	Maximum Power:Pmax(W)	794	799	805	811	817	822
	Module Efficiency(%)	25.54	25.73	25.91	26.10	26.28	26.47
25%	Maximum Power:Pmax(W)	863	869	875	881	888	894
2370	Module Efficiency(%)	27.77	27.97	28.17	28.37	28.57	28.77

Bifacial Gain: The additional gain from the back side compared to the power of the front side at the standard test condition. It depends on mounting (structure, height, tilt angle etc.) and albedo of the ground. Bifacial Gain: The add

MECHANICAL DATA

12:1

Solar cells	HJT Monocrystalline			
Cells orientation	132 (6×22)			
Module dimension	2384×1303×35 mm (With Frame)			
Weight	38.5±1.0 kg			
Glass	2.0 mm+2.0mm, High Transmission, AR Coated Heat Strengthened Glass			
Junction box	IP 68, 3 diodes			
Cables	4 mm ² ,350 mm (With Connectors)			
Connectors*	MC4-EVO2 compatible			
*Please refer to regional datasheet for specified connector				

TEMPERATURE RATINGS

V	υκκι	NG	LUN	ווט	IONS

NMOT	43°C ±2°C	Maximum system voltage	1500 V DC
Temperature coefficient of Pmax	(-0.24±0.024)%/°C	Operating temperature	-40°C~+85°C
Temperature coefficient of Voc	-0.22%/°C	Maximum series fuse	35 A
Temperature coefficient of Isc	0.047%/°C	Front Side Maximum Static Loading	Up to 5400Pa
Refer.Bifacial Factor	(85±10)%	Rear Side Maximum Static Loading	Up to 2400Pa

Remark:Do not connect Fuse in Combiner Box with two or more strings in parallel connection **PACKAGING CONFIGURATION***

Piece/Box	31
Piece/Container(40'HQ)	558

*Customized packaging is available upon request

*Remark:Electrical data in this catalog do not refer to a single module and they are not part of the offer. They only serve for comparison among different module types.

*Caution:Please be kindly advised that PV modules should be handled and installed by qualified people who have professional skills and please carefully read the safety and installation instructions before using our PV modules

🖗 Add :No. 229 Tongda Avenue Suqian Economic and Technological Development Zone 223800 Suqian City, Jiangsu P.R. China 🛛 🖕 Tel: +86 519 6822 0233 🖂 E-mail: info@znshinesolar.com Note: Specifications included in this datasheet are subject to change without notice.ZNSHINE reserves the right of final interpretation © ZNSHINE SOLAR 2025 | Version: ZXI8-GPLDD132 2502 Draft.E

No special undertaking or warranty for the suitability of special purpose or being installed in extraordinary surroundings is granted unless as otherwise specifically committed by manufacturer in contract document